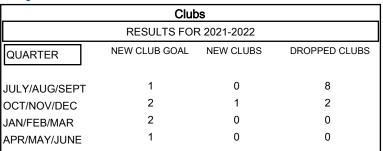


## GAT MONTHLY MEMBERSHIP PROGRESS REPORT

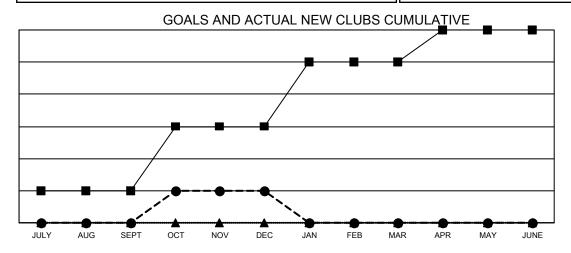
Multiple District 6

## LOCATION: COLORADO

Results as of: 12/31/2021



| Members               |       |                      |                         |  |  |  |  |  |  |  |
|-----------------------|-------|----------------------|-------------------------|--|--|--|--|--|--|--|
| RESULTS FOR 2021-2022 |       |                      |                         |  |  |  |  |  |  |  |
| QUARTER               | MEMBE | R GROWTH NET<br>GOAL | MEMBER GROWTH<br>ACTUAL | DROPPED MEMBERS ACTUAL (including transfers) |  |  |  |  |  |  |
| JULY/AUG/SEPT         |       | 57                   | 61                      | 81   |  |  |  |  |  |  |
| OCT/NOV/DEC           |       | 46                   | 118                     | 112  |  |  |  |  |  |  |
| JAN/FEB/MAR           |       | 35                   | 0                       | 0  |  |  |  |  |  |  |
| APR/MAY/JUNE          |       | 35                   | 0                       | 0  |  |  |  |  |  |  |

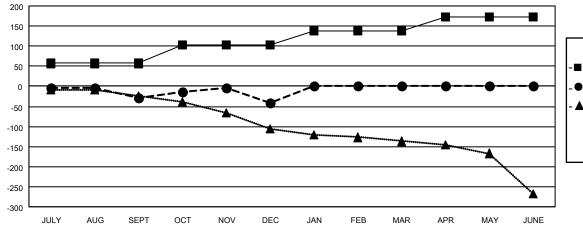


■ - CURRENT YEAR GOALS FOR NEW CLUBS

- ■ - CURRENT YEAR ACTUAL NEW CLUBS

▲ - LAST YEAR ACTUAL NEW CLUBS

## GOALS AND ACTUAL MEMBERS CUMULATIVE



| <b>I</b> - | MEMBER | GROWTH | NET | GOAL |
|------------|--------|--------|-----|------|
|            |        |        |     |      |

- MEMBER GROWTH ACTUAL

- LAST YEAR MEMBERSHIP ACTUAL

| DROPPED CLUBS: 10 |     | 46 CLUBS OF 122 ADDED 1 OR<br>MORE NEW MEMBERS | GENDER DISTRIBUTION                 |                |  |
|-------------------|-----|--|-------------------------------------|----------------|--|
|                   |     |  | MALE                                | 1,600 (61.42%) |  |
|                   |     |  | FEMALE                              | 1,005 (38.58%) |  |
| DROPPED MEMBERS   |     |  | NON BINARY                          | 0 (0.00%)      |  |
| DECEASED          | 19  |  | PREFER NOT TO ANSWER                | 0 (0.00%)      |  |
| CLUB CANCELLED    | 22  |  | TOTAL FAMILY LIMIT MEMBERS          | 610            |  |
| OTHER             | 152 | CLICK HERE FOR CUMULATIVE                      | TOTAL FAMILY UNIT MEMBERS 618       |                |  |
| TOTAL             | 193 | MEMBERSHIP DATA                                | FAMILY MEMBERS PAYING HALF 310 DUES |                |  |